

V_D-10W Series







Features

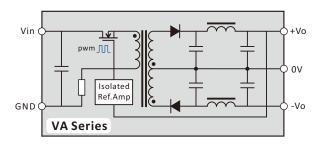
- ◆ Operating temperature: -40 to +85°C
- 9-18/18-36/36-75Vdc input
- ♦ 5/9/12/15/24/±5/±9/±12/±15Vdc output
- Efficiency up to 89%
- Ultra low noise & ripple
- ♦ EMC meet EN55022 Class B
- ♦ 100% burn-in
- Six-sided continuous shield
- ◆ Continuous short circuit protection
- ◆ RoHS/CE/ISO multiple compliance
- With 3 years warranty

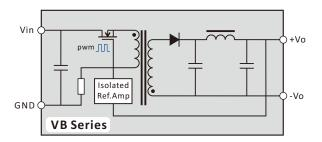
General Description

V_D-10W series has high power density can help user to save board space. The product has advantages of wide input voltage range, small start current, good load characteristic, and low ripple. Ceramic chip capacitors and SMT are used in the series. The product has characteristics of long lifetime, good performance and high reliability. The series product makes an ideal solution in industrial control system, data transmission device, communication device, battery driver, industrial robots, remote control system, Analog/digital hybrid system, etc.

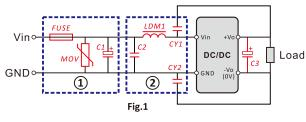


Functional Diagram





EMC Solution-Recommended Circuit



Notes:

Part 1 in the Fig.1 is used for EMS test and part 2 for EMI filtering; selected based on needs.

Parameter Description						
Model	Vin:12V Vin:24V Vin:48					
FUSE	Choose accor	ding to actual	input current			
MOV	S14K17	S14K35	S14K60			
C1	680uF/25V	470uF/50V	330uF/100V			
C2	1uF/25V 1uF/50V 1uF/100					
LDM1	4.7uH					
CY1/CY2	1nF/2kV or 4.5kV					
C3	Refer to	Refer to the Cout in Fig.3				

 $[\]boldsymbol{\cdot} \text{ The copyright and authority for the interpretation of the products are reserved by Delus Corporation}$

V_D-10W Series



10w, wide input, isolated & regulated dual & single output dc-dc converter

Input Specifications							
Item	Min	Тур	Max	Units			
	12V input models	-0.7		20			
Input Impulse Voltage (1 sec max)	24V input models	-0.7		40			
(1 see max)	48V input models	-0.7		80	Vdc		
	12V input models			9	vac		
Startup Voltage	24V input models			18			
	48V input models			36			
Startup Current @ 100%		<1.6 li	n-max.				
Input Filter		"LC"	filter				
Input Polarity Protectio		Unava	ilable				

Output Specifications							
Item		Test Conditions	Min	Тур	Max	Units	
Output Power		Operating temp curve range	1		10	W	
Line Regulation		100% load, input low to high		±0.05	±0.15		
Load Regulation		10-100% load, nominal input		±0.1	±0.3		
Output Voltage Accuracy	Master	1000/load naminalinnut		±1	±3	%	
	Slave	100% load, nominal input		±3	±5		
Balance of Vout		Dual output, balance load		±0.8	±2		
Ripple & Noise		DC-20MHz bandwidth		40	80	mVp-p	
Temperature Drift		100% load, nominal input			±0.03	%/°C	
Short Circuit Protection			Cor	itinuous, S	Self-Recov	/ery	
Output Filter				"∏"	filter		

Isolation Specifications								
Item	Test Conditions	Min	Тур	Max	Units			
Isolation Voltage	Tested for 60S and 1mA max	1500			Vdc			
Insulation Resistance	Test at 500Vdc	1000			МΩ			
Isolation Capacitance	IN-OUT, 100kHz @ 0.1Vdc		1000		pF			

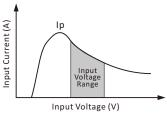
Common Specification								
Item Test Conditions		Min	Тур	Max	Units			
Switching Frequency	100% load, input low to high		330		kHz			
Operating Temperature	More see on derating cruve	-45		+85				
Case Temperature	100% load, nominal input			+105	°C			
Lead Temperature	1.5mm from case for 10 seconds			+300	C			
Storage Temperature		-50		+130				
Storage Humidity				95	%			
MTBF	Using MIL-HDBK 217 @ 25℃	1000			k hours			
Weight			21		g			
Hot Plug			Unava	ilable				
Case Material		Aluminium Alloy						

EMC:	Specification		
EMI	CE	EN55022:2010 Class A (Bare component) / Class B (see Fig	g.1)
EIVII	RE	EN55022:2010 Class A (Bare component) / Class B (see Fig	g.1)
EMS	ESD	EN55024:2010/EN61000-4-2 perf. Criterion B	
EIVIS	RS	EN55024:2010/EN61000-4-3 perf. Criterion A	

Application Note

1. The power requirements

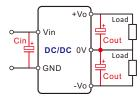
As the power module start, a impulse current will formed, so please ensure that the power supply is sufficient to cope with the current. In general, the impulse current will be 1.6 times typical input current in consideration.



2. Typical Application Circuit

This series of products has tested according to Fig.3 before delivery (but no external Cin and Cout capacitors).

Fig.2



Vin	Cin			
12V	220uF			
24V	100uF			
48V	10-47uF			
Cout=10uF				

Fig.3

In general, the module satisfies performance requirement in this datasheet without the Cout.

Increased Cin and Cout appropriately or used lower ESR capacitors, if you want to further reduce the input and output ripple.

Note:

The Cout can not be exceed the maximum capacitive load on Model List to prevent startup failed.

3. EMC solution

The series products have a very good ripple and noise performance so that bare module meet the EN55022 Class A. Used the EMC solution shown in Fig.1 can meet the EN55022 Class B (see Fig.1).

4. On derating

When the environmental temperature exceeds a certain value, the module should be derating used according to the Fig. 4.

Temperature Derating Curve

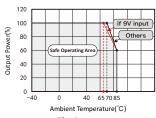


Fig.4

5. The series product cannot be used in parallel.

 $[\]boldsymbol{\cdot} \text{ The copyright and authority for the interpretation of the products are reserved by Delus Corporation}$

VA_D-10W & VB_D-10W Series



10w, wide input, isolated & regulated dual & single output dc-dc converter

			Inc	out		Outp	ut			
Certificate	Model	Eff	Voltage(Vdc)		Voltage(Vdc) Current(mA)			Max	Drawing	Order
	Wodel	(%)	Nominal	Range	Nominal	Max	Min	Capacitive Load (uF)	Drawing	Statio
	VA1205D-10W	82		9-18	±5	±1000	±100	680	- Fig.5	ok
5 446	VA1209D-10W	84	4.0		±9	±556	±56	470		ok
RoHS	VA1212D-10W	86	12		±12	±417	±42	220		ok
	VA1215D-10W	86			±15	±333	±33	100		ok
	PVA2405D-10W	82			±5	±1000	±100	680		ok
DallC	PVA2409D-10W	84	24	18-36	±9	±556	±56	470	Fig.5	ok
RoHS	PVA2412D-10W	87	24	(9-36)	±12	±417	±42	220	rig.5	ok
	PVA2415D-10W	88			±15	±333	±33	100		ok
	PVA4805D-10W	83	48		±5	±1000	±100	680		ok
PVA4809D-10W PVA4812D-10W PVA4815D-10W	PVA4809D-10W	86		36-75	±9 ±5	±556	±56	470	Fig.5	ok
	PVA4812D-10W	89		(18-75)	±12	±417	±42	220	Fig.5	ok
	PVA4815D-10W	88			±15	±333	±33	100		ok
			,	•				•		
	VB1205D-10W	80	12	9-18	5	2000	200	2200	Fig.5	ok
	VB1209D-10W	83			9	1111	111	470		ok
RoHS	VB1212D-10W	86			12	833	84	470		ok
	VB1215D-10W	86			15	667	67	220		ok
	VB1224D-10W	85			24	417	42	100		ok
	PVB2405D-10W	81			5	2000	200	2200		ok
	PVB2409D-10W	83			9	1111	111	470		ok
RoHS	PVB2412D-10W	86	24	18-36 (9-36)	12	833	84	470	Fig.5	ok
	PVB2415D-10W	87		(9-30)	15	667	67	220		ok
	PVB2424D-10W	85			24	417	42	100		ok
	PVB4805D-10W	82			5	2000	200	2200		ok
	PVB4809D-10W	85	48	26.75	9	1111	111	470		ok
RoHS	PVB4812D-10W	89		36-75 (18-75)	12	833	84	470	Fig.5	ok
	PVB4815D-10W	88		(== := /	15	667	67	220		ok
	PVB4824D-10W	86			24	417	42	100	1	ok

Note: The prefix "P" for 4:1 input range

Dimensions First Angle Proj Single Pin Dual 10.16 GND GND 1 Bottom 2 Vin Vin View 10.16 3 +Vo +Vo 0ν 4 no Pin 0٧ -Vo 5 50.80 All size units mm, Side View Diameter of all terminal 0.8mm; Isolation: 1500Vdc A.10 Weight: 25g Fig.5 20.32

 $[\]boldsymbol{\cdot} \text{ The copyright and authority for the interpretation of the products are reserved by Delus Corporation}$

File Release Notes



DBN-405 Technical Data Sheet Version

No.	Version	Data	Description
1	V0	2011/11/01	First release
2	A/0	2016/07/01	Fixed some issue, and change datasheet document version
3			
4			
5			

All Delus Corporation's products are manufactured, assembled and tested utilizing ISO9001 quality systems. For information regarding Delus Corporation and its products please see website: www.delus-power.com

Delus Guangzhou Electronic Technology CO.,LTD

Tel: +86-20-32206616 Fax: +86-20-32206658 Mail: service@delus.cn

All data in addition to particular things, are Ta = 25°C, humidity<75%, nominal input voltage and output measured at rated load;
 Non-standard models with some of the following indicators may be different from the specific circumstances of the Secretary to direct contact with me;
 In the use of this manual, if some of them do not quite understand terms please refer to our <<DC/DC Converter Application Guide>>;
 The Company focused on technological improvements, product specifications and parameter updates without notice, to pay attention to the latest information on website.