

D_S-1W & D_D-1W Series

Data Sheet

Features

- ◆ Operating temperature: -40 to +85°C
- 1.5kVdc isolation
- ♦ 100% burn-in
- No external component required
- ♦ UL94V-0 package
- ♦ RoHS compliance

Typical Applications

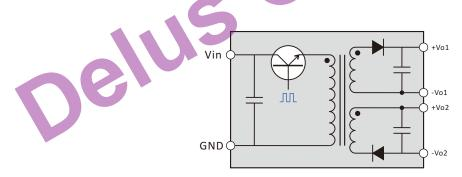
- Intelligent control, power monitoring equipment, security facilities, radio and television appliances power isolation & transform
- RS485/232, CAN bus interface, power supply isolation and other digital communication circuit
- ◆ Power ground circulation & interference suppression

General Description

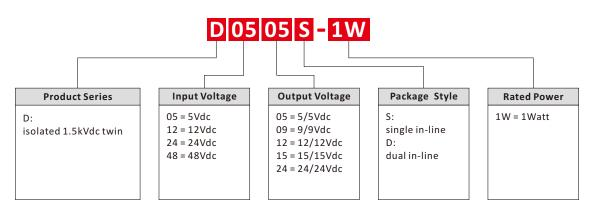
D-1W is unregulated single output series, in use can be simply understood as a common frequency transformer (see functional diagram), the only difference is that it can achieve the DC to DC voltage conversion. The family offers a variety of standard voltage combinations, isolation voltage 1.5kVdc.



Functional Diagram



Selection Guide



D S-1W & D D-1W Series



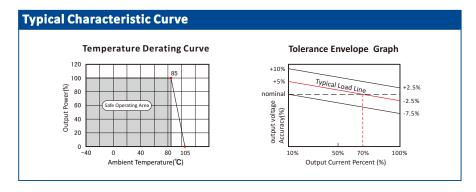


Input Specifications										
Item		Min	Тур	Max	Units					
	5V input		-0.7		7					
Input Surge Voltage (1 sec max)	12V input		-0.7		15	Vdc				
	24V input		-0.7		28	vac				
	48V input		-0.7		54					
Reverse Polarity Input	Reverse Polarity Input Current				0.4	Α				
Internal Power Dissipati			0.45	W						
Input Filter		"C" filter								

Output S	Output Specifications										
Item		Test Conditions	Min	Тур	Max	Units					
Output Pow	ver .	Ta=-40-+85°C	0.1		1	W					
Line Regula	tion	For vin change of ±1%			±1.2	%/%					
	5V output			10.5	15						
Load	9V output	Nominal 10%-100% load		8.3	15	%					
Regulation	12V output	Nominal 10%-100% load		6.8	15	70					
	15V output			6.3	15						
Output Volta	age Accuracy		See T	olerance l	Envelope	Graph					
Temperatur	e Drift	Nominal, 100% load			0.03	%/°C					
Ripple & No	ise	DC-20MHz bandwidth		100	200	mVp-p					
Switching F	requency	Nominal, 100% load	80	100	130	KHz					
Short Circui	t Protection				1	S					

Isolation Specificat	tions				
Item	Test Conditions	Min	Тур	Max	Units
Isolation Resistance	Test at 500Vdc	1000			МΩ
Isolation Voltage	Tested for 1S and 1mA max	1500			Vdc

Common Specification										
Item	Test Conditions	Min	Тур	Max	Units					
Operating Temperature		-45		+85						
Maximum Case Temp.			50		°C					
Storage Temperature		-50		+130						
Lead Temperature	1.5mm from case for 10 seconds			+300						
Storage Humidity				95	%					
Case Material		ВІ	ack Plasti	c (UL94V-	0)					



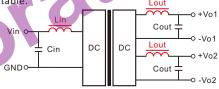
Application Note

1. Requirement On Output Load

To ensure this DC/DC can operate efficiently and reliably, during operation, the minimum output load is not less than 10% of the full load, and that this product should never be operated under no load! If the actual output power is very small, please connect a resistor with proper resistance at the output end in parallel to increase the load.

2. Output filter

The DC/DC without any external filter components in the case that can be stable and reliable work. If you want to further reduce ripple and improve the EMC, please connect a external filter circuit at the inputs and outputs (see figure). General, recommended values 10-100uF with input capacitor, and recommended values with output capacitor see the following table.



"Lin, Lout" not required, recommended values 4.7-22uH

Table 1

	Cin	Cout							
		5/5V	4.7uF						
		9/9V	2.2uF						
ı	$10{\sim}100 \mathrm{uF}$	12/12V	1uF						
		15/15V	0.47uF						

It's not recommended to connect any external capacitor in the application field with less than 0.5 watt output.

If the maximum external output capacitor still does not meet your requirements of ripple may be required connect the filter inductor (see figure), Lout values recommended 4.7-100uH. It should be noted "LC" filtering network natural frequency should be staggered with the DC/DC operating frequency to avoid mutual interference.

4. This product cannot be used in parallel, can not hot-swappable.

[•] The copyright and authority for the interpretation of the products are reserved by Delus Corporation



D_S-1W & D_D-1W Series1w, fixed input, isolated & unregulated twin output dc-dc converter

	l	nput		Outp	ut											
Model	Volt	age(Vdc)	Voltage(Vo	dc) Curre	nt(mA)	Ripple	Eff (%)	Certificate		hanica t Angl				€] 🕀)
	Nominal	Range	Nomina	al Max	Min	(mVp-p)	(,,,									
D0505S-1W			5/5	100/100	10/10		72							W	eight:	2.2
D0509S-1W	5	4.5~5.5	9/9	56/56	6/6		77			, 1	9.60			_		
D0512S-1W	3	4.5/~5.5	12/12	42/42	5/5		78		T=6.00			_	,			
D0515S-1W			15/15	33/33	4/4		80]	十十 15.24				_		_
D1205S-1W D1209S-1W	12	10.8~12.2	5/5 9/9	100/100 56/56	10/10 6/6		72 77		10.20 DXXXXS-			1101 1W			X	
	-			,	,				10.20 DXXXXS						. '	
D1212S-1W	12	10.8~13.2	10.8~13.2	10.8~13.2	12/12	42/42	5/5		78		4.10				7	
D1215S-1W	1		15/15	33/33	4/4		80			1 2			B. 1			
										ll size u .5mm,	inits m distar	m, di				
			5/5	100/100	10/10		72			ermina			200 >-	- 241/ .	T-7 EE	mr
D2405S-1W			9/9	56/56	6/6		77			iput oi	outpt	it voit	age >-	- 24V,	1-7.55	1111
D2405S-1W D2409S-1W	24	21 6~.26 /			- /-		78		Pin	1	2	4	_	_	-	
	24	21.6~26.4	12/12	42/42	5/5		70		1,111	+		4	5	6	7	

D0505D-1W			5/5	100/100	10/10	72						W	eight:	2.5g	
D0509D-1W	5	4.5∼5.5	9/9	56/56	6/6	77	2.51	V V	15.24	V					
D0512D-1W	5	4.5∼5.5	12/12	42/42	5/5	78	2.51 / 1	1		-1	1	Г	\neg -	-	
D0515D-1W			15/15	33/33	4/4	80	7.62	14	1110	9 8	10.10				
			2				1.24 🕏				JL.	L		_	
D1205D-1W			5/5	100/100	10/10	72			20.25		1				
D1209D-1W	12	10.8~13.2	10.0, 12.2	9/9	56/56	6/6	77					7.15			
D1212D-1W	12		12/12	42/42	5/5	78		Т	П	\mathbf{T}'	4.10				
D1215D-1W			15/15	33/33	4/4	80		•			Y				
							Isolatio Note: a	ll size ι	ınits m	nm, di			termi jacent		
D2405D-1W			5/5	100/100	10/10	72		.5111111, ermina			tween	an au	jacent		
D2409D-1W	24	21.6~26.4	9/9	56/56	6/6	77									
D2412D-1W		21.0 ~ 20.4	12/12	42/42	5/5	78	Pin	1	8	9	10	11	7	14	
D2415D-1W			15/15	33/33	4/4	80	Function	GND	+Vo2	-Vo2	+Vo1	-Vo1	NC	Vin	


 $[\]bullet \ \ \text{The copyright and authority for the interpretation of the products are reserved by Delus Corporation}$

File Release Notes





No.	Version	Data	Description
1	V0	2011/11/01	First release
2			
3			
4			
5			



1. All data in addition to particular things, are Ta = 25°C, humidity<75%, nominal input voltage and output measured at rated load;
2. Non-standard models with some of the following indicators may be different from the specific circumstances of the Secretary to direct contact with me;
3. In the use of this manual, if some of them do not quite understand terms please refer to our <<DC / DC Converter Application Guide>>;
4. The Company focused on technological improvements, product specifications and parameter updates without notice, to pay attention to the latest information on website: www.delus.cn

 $All \ Delus \ Corporation's \ products \ are \ manufactured, \ assembled \ and \ tested \ utilizing \ ISO 9001 \ quality \ systems.$ For information regarding Delus Corporation and its products please see www.delus.cn

[•] The copyright and authority for the interpretation of the products are reserved by Delus Corporation